

FY 2022 – 2023 PROPOSED BUDGET August 15, 2022



TABLE OF CONTENTS

- FY 2022 2023 General Fund
- FY 2022 2023 Other Funds
- Summary
- Organizational Chart
- City Administrator's Office
 - American Rescue
- Finance
 - GO Bonds
 - Water & Sewer Bond
 - Capital Projects
 - Hotel/Motel
- City Clerk's Office
- Fire Department



TABLE OF CONTENTS

- Utilities
 - Water & Sewer
 - Stormwater
 - Electric
 - Utility Administration
 - Sanitation
- Technology
 - Facility & Building Management
- Parks & Recreation



FY 2022 - 2023 GENERAL FUND

	DUDOET	GL Description	BUDGET
GL Description	BUDGET	BUDGET Mayor & Council	\$388,911
		City Clerk	\$408,996
Taxes	\$17,535,616	City Administrator	\$1,647,964
	¢500.000	Finance	\$1,132,629
Licenses and Permits	\$589,000	Technology	\$423,640
		Human Resources	\$569,357
Intergovernmental	-	Property Management	\$1,010,930
		Court Services	\$894,067
Charges for Services	\$134,000	Police	\$5,006,321
	\$ 800,000	Fire	\$4,252,733
Fines and Forfeitures		Public Works	\$552,734
	\$50,000	Streets	\$2,016,047
Investment Income		Maintenance & Shop	\$252,656
	* (* * *	Recreation Programs	\$1,118,315
Contributions-Donations	\$40,000	Inspection & Enforcement	\$469,795
	+ /	Planning & Zoning	\$413,080
Miscellaneous Revenue	\$67,747	Economic Development	\$387,622
		Mainstreet	\$155,247
Other Financing Sources	\$4,331,510	Downtown Development Auth	\$20,700
Total	¢77 5 / 17 0177	Non-Departmental	\$2,426,129
Total	\$23,547,873	Total	\$23,547,873

.



FY 2022 - 2023 OTHER FUNDS

GL Description	BUDGET	GL Description	BUDGET
Confiscated	\$5,010	Confiscated	\$5,010
American Rescue Act	\$6,191,600	American Rescue Act	\$6,191,600
Grants	\$1,221,133	Grants	\$1,221,133
Tree Fund	-	Tree Fund	-
Technology Fee	\$50,000	Technology Fee	\$50,000
Hotel/Motel Tax	\$205,000	Hotel/Motel Tax	\$205,000
Capital Projects	\$1,155,020	Capital Projects	\$1,155,020
Go Bond	\$2,714,126	Go Bond	\$2,714,126
TSPLOST	\$5,400,000	TSPLOST	\$5,400,000
Water and Sewer	\$8,608,973	Water and Sewer	\$8,608,973
Storm Water	\$723,592	Storm Water	\$723,592
Water and Sewer Bond	\$330,610	Water and Sewer Bond	\$330,610
Electric	\$10,530,195	Electric	\$10,530,195
Sanitation	\$898,000	Sanitation	\$898,000
Educational Complex	\$1,437,325	Educational Complex	\$1,437,325
Total	\$39,470,584	Total	\$39,470,584

. . . .

• • • • •

GL Description	FY22-23 Proposed Revenue Budget	
General Fund	\$23,547,873	
Other Funds	\$39,470,584	
Total Budget	\$63,018,457	

- • • • • • • • •
- • • •
- • • •
-
-
-



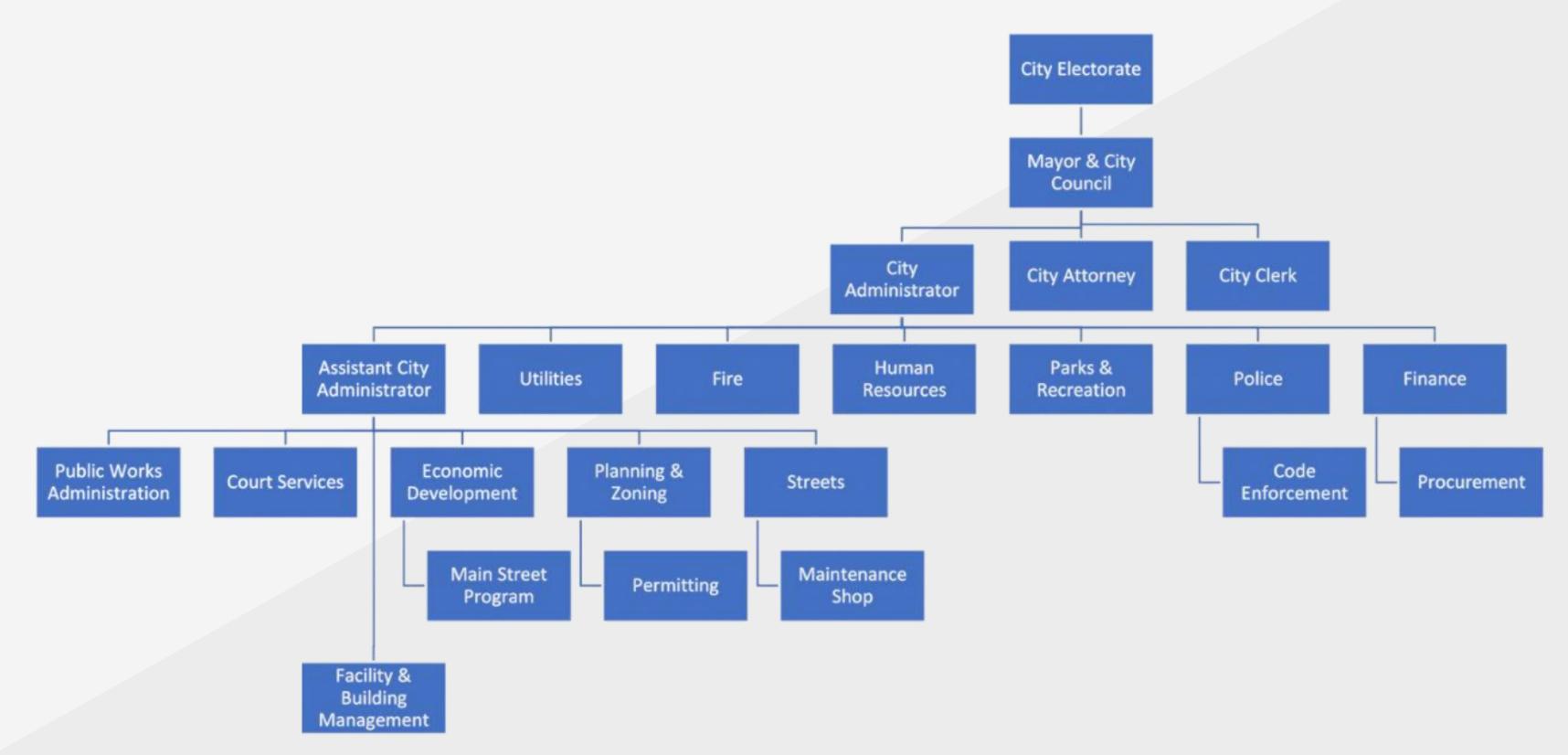
\$23,547,873

\$39,470,584

\$63,018,457



PROPOSED ORGANIZATIONAL CHART





CITY ADMINISTRATOR Tony M. Phillips, CPM City Administrator



Fairburn Situated to Succeed FY 2022

HIGHLIGHTS

• Implemented COVID-19 protocols

- Telework Policy
- Updated Travel Policy
- Successfully reopened City facilities and return to in-person Council Meetings
- Implemented ClearGov Budgeting & Transparency Platform
- Renovation of Fire Station 21
- Purchasing Policy Revision
- Homestead Exemption Revision
- Façade Grant Program
- Classification & Compensation Study
- Enterprise Fleet Management Program
- Renovated Human Resources Building

- Fire Station 23 Construction
- Purchase Fire Tanker
- New Water Meter Program
- Downtown Development
- New Main Street Department Position
- Hiring & Retention Bonuses
- Farmers Market Initiative
- Updated Economic Development Plan
- Parks Conceptual Master Plan
- Leadership & Staff Training Initiatives

to in-person Council Meetings ncy Platform



FY 2023 GOALS

PERSONNEL SERVICES

Positions	Current Count	FY22-23 Request	Total
City Administrator	1	Ο	1
Assistant City Administrator	1	0	1
Executive Administrative Assistant	1	0]
Total Positions	3	0	3
Total Cost	\$514,559	\$0	\$514,559

 \bullet \bullet \bullet \bullet



PURCHASED - CONTRACTED

Account Names	FY22-23 Request
Professional	\$36,500
Legal Fund	\$526,000
Public Relations	\$42,000
R & M Vehicle	\$10,000
Liability Insurance	\$133,585
Telephone	\$1,800
Printing & Binding	\$500
Postage	\$100
Travel Expense	\$10,000
Dues & Subscriptions	\$15,650
Training	\$9,470
Business Meeting	\$1,500
Other Contract Services	\$13,750
Total Cost	\$800,855

 $\bullet \bullet \bullet \bullet \bullet$

 \bullet \bullet \bullet \bullet

•

•••

• • •

SUPPLIES

Account Names	FY22-23 Request
Office Supplies	\$4,000
Books & Periodicals	\$800
Small Equipment	\$3,500
Uniforms	\$750
General/Misc. Supplies	\$3,500
Total Cost	\$12,550

- • • •
- • • •

• • • • •

• • • • •

• • • • • • • • •

DEBT SERVICE

Account Names	
Capital Lease Principal	
Total Cost	

- • • •
- • • •





Category Names	FY22-23 Request
Personnel Services	\$514,559
Purchased – Contracted	\$800,855
Supplies	\$12,550
Debt Service	\$320,000
Total Budget	\$1,647,964

- •

 $\bullet \bullet \bullet \bullet \bullet$

.



AMERICAN RESCUE

PURCHASED - CONTRACTED

	Account Names	
	Contract Services	
• • • • •	Total Cost	
• • • • • • • • • • • • • • •		



FY22-23 Request

\$1,171,600

\$1,171,600

• •

CAPITAL OUTLAY

Buildings/Build Improvement	
	\$3,900,000
Infrastructure	\$1,120,000
Total Cost	\$5,020,000

 $\bullet \bullet \bullet \bullet \bullet$

 \bullet \bullet \bullet \bullet



Category Names	F١
Purchased – Contracted	
Capital Outlay	
Total Budget	

• • • • •








FINANCE

Peterson David, MBA, MSFS Finance Director



Fairburr Situated to Succeed

- Implemented Automated Budget process utilizing ClearGov
- Created Procurement Manager position
- Updated City's Homestead Exemption Ordinance
- Updated City's Travel Policy
- Established process for ACH payments to vendors
- Issued new City Purchase Cards with online portal for receipts and tracking
- Introduced new biding RFP software (BIDNET)

- Initiate Fred Pryor Training for all Finance staff members
- Launch ClearGov Transparency portal for citizens
- Implement Business License Software
- Establish Fund Balance and Reserve Policies
- Launch new online payment portal/software for citizens
- Update Procurement and Purchasing Card Policies



PERSONNEL SERVICES

Positions	Current Count	FY22-23 Request	Total
Finance Director]	0]
Procurement Manager	1	Ο	1
Senior Accountant	2	Ο	2
Accounts Payable Specialist	1	Ο	7
Revenue Specialist II	1	Ο	1
Revenue Specialist 1	3	Ο	3
Total Positions	9	Ο	9
Total Cost	\$812,989	\$0	\$812,989

• • • • • • • • • •

 \bullet \bullet \bullet \bullet

- • • •
- • • •
- • • •



PURCHASED - CONTRACTED

Account Names	FY22-23 Request
Professional	\$29,500
Pre-Employment Screens	\$140
Rental of Equipment & Vehicles	\$6,800
Telephone	\$2,600
Advertising	\$2,000
Printing & Binding	\$500
Postage	\$7,000
Travel Expense	\$5,000
Dues & Subscriptions	\$1,500
Training	\$7,000
Business Meeting	\$500
Contract Service-Miscellaneous	\$59,600
Bank Fees	\$3,000
Merchant Fees	\$184,000
Total Cost	\$309,140

.

• • • • •

SUPPLIES

Office Supplies\$7,000Misc Supplies\$2,000Uniforms\$1,500Total Cost\$10,500	Account Names	FY22-23 Request
Uniforms \$1,500	Office Supplies	\$7,000
	Misc Supplies	\$2,000
Total Cost \$10,500	Uniforms	\$1,500
	Total Cost	\$10,500



Personnel Services	
	\$812,989
Purchased – Contracted	\$309,140
Supplies	\$10,500
Total Budget	\$1,132,629



• • •

•••

• •



GO BONDS



CAPITAL OUTLAY

	Account Names	
	Fire Station - Design	
	Fire Station-Construction	
•	Total Cost	
•		
•		

• • • •







DEBT SERVICE

2017 GO Bonds - Bond Interest\$161,1262017 GO Bonds - Principal\$640,000Bank Fees - Bonds\$3,000
Bank Fees - Bonds \$3,000
Total Cost \$804,126

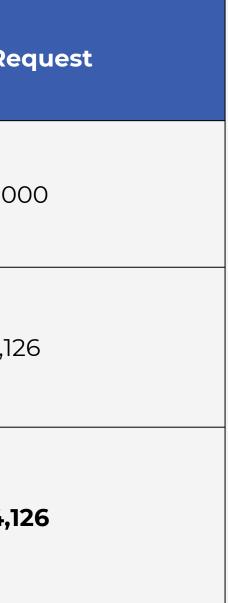
• • •

 $\bullet \bullet \bullet \bullet \bullet$



Category Names	FY22-23 Re
Capital Outlay	\$1,910,0
Debt Service	\$804,12
Total Budget	\$2,714, 1

- • • •
- • • •
- • • •
- • • •
- • • •





WATER & SEWER BOND

Category Names	
Purchased-Contracted	
Debt Service	
Total Budget	

- • • •
- • • •



•

•

• • •



CAPITAL PROJECTS



CAPITAL OUTLAY

	Account Names	
	Vehicles	
	Other Equipment	
	Other Improvements	
	Total Cost	
• • • • • • • • • •		
• • • • • • • • • • • • • • •		



FY22-23 Request	
\$130,000	
\$89,000	
\$936,020	
\$1,155,020	



Category Names	
Capital Outlay	
Total Budget	

• • •

•••







HOTEL/MOTEL



PURCHASED - CONTRACTED

Account Names	FY22
Special Projects	
Advertising	
Total Cost	

• • • • •



Category Names	
Purchased-Contracted	
Other Financing Uses	
Total Budget	

.





0000



CITY CLERK Brenda James

Brenda James City Clerk



Fairburn Situated to Succeed

FY 2022 HIGHLIGHTS/

- Implemented JustFOIA Online Open Records and Online Payment Portal
- Improved frequency of Ordinance upload to Municode website
- Ensured that all Campaign and Financial Reports were updated
- Conducted city-wide JustFOIA Open Records Training
- Initiated corrections and updates to the City Charter
- Established the City's first Deputy City Clerk Position

- Launch Civic Clerk to automate meeting agendas
- Deputy City Clerk pursuing Clerk Certification
- General Election in November 2023
- Continue to work on City Charter updates
- Implement of city-wide Defensive Driving Training



PERSONNEL SERVICES

Positions	Current Count	FY22-23 Request	Total
City Clerk	7	Ο	7
Deputy City Clerk	1	0	7
Receptionist	1	0	1
Total Positions	3	0	3
Total Cost	\$322,453	\$0	\$322,453

 $\bullet \bullet \bullet \bullet \bullet$

• •

 \bullet \bullet \bullet \bullet

•••

•

•••

PURCHASED - CONTRACTED

Account Names	FY22-23 Request
Pre-Employment Screening	\$70
Telephone	\$1,200
Advertising	\$3,000
Printing & Binding	\$2,000
Postage	\$500
Travel Expense	\$4,000
Dues & Subscriptions	\$750
Training	\$4,000
Other Contract Services	\$67,523
Total Cost	\$83,043

• • • • •



SUPPLIES

Account Names	FY22-23 Requ
Office Supplies	\$2,500
Books & Periodicals	\$100
Uniforms/Clothing	\$400
Miscellaneous Supplies	\$500
Total Cost	\$3,500

 $\bullet \bullet \bullet \bullet \bullet$

-



Jest

SUMMARY


Category Names	FY22-23 Reque
Personnel Services	\$322,453
Purchased – Contracted	\$83,043
Supplies	\$3,500
Total Budget	\$408,996

• • • • •

 \bullet \bullet \bullet \bullet

. . . .

-
- • • •
- • • •
- • • •
- • • •
- • • •



0000



FIRE

Cornelius Robinson, MBA, MPA Fire Chief



Fairburr Situated to Succeed

- Awarded Grant for EMT Training
- Added 3 New Command Staff Vehicles
- Renovations to Station 21
- Process of Temporary Fire Station Bohannon Road
- Purchase of 3 New Engines, Tiller, and Tanker
- Process of Building New Fire Station 23
- Completed Incident Command Training for Command Staff and Company Officers
- Reinitiated Learn Not to Burn Program
- Complete Training Facility
- Complete Temporary Fire Station
- Supplemental Ambulance Transport Provider for Fairburn Citizens
- Preparing for ISO Inspection
- Grant for New Ambulance
- CPR Certification for Fairburn Employees and Citizens
- CERT Team/ Citizens Fire Academy
- Fully Staffed and Training to the Level of EMT Advanced



PERSONNEL SERVICES

Positions	Current Count	FY22-23 Request	Total
Fire Chief	1	0]
Deputy Chief of Operations	1	0	1
Division Chief	1	0	1
Deputy Chief Fire Marshal	1	0	1
Fire Battalion Chief	3	0	3
Fire Lieutenant	4	0	4
Fire Sergeant	7	0	7
Fire Safety Educator/Fire Inspector	1	0	1
Fire Fighter EMT	2	0	2
Fire Fighter II	1	0	1
Fire Fighter Basic	17	3	20
Fire Fighter (Non-Certified)	5	0	5
Administrative Assistant	1	0	1
Total Positions	45	3	48
Total Cost	\$3,514,814	\$94,269	\$3,609,083

 $\bullet \bullet \bullet \bullet \bullet$

•••

- • • •
- • • •
- • • •



PURCHASED - CONTRACTED

Account Names	FY22-23 Request
Professional	\$23,000
Pre-Employment Screens	\$1,800
E-911 Fulton County	\$200,000
R & M Building	\$7,000
R & M Equipment	\$23,000
R & M Vehicle	\$125,000
Equipment & Vehicle Rental	\$2,000
Telephone/Communications	\$26,000
Postage/Shipping	\$100
Travel Expense	\$8,000
Dues & Subscriptions	\$2,000
Training	\$30,000
Business Meetings	\$1,500
Other Contract Services	\$30,000
Total Cost	\$479,400

 $\bullet \bullet \bullet \bullet \bullet$

•

•••

• • • • •

SUPPLIES

Account Names	FY22-23 Request	
Office Supplies	\$3,000	
Natural Gas	\$5,250	
Electricity	\$1,000	
Gasoline	\$40,000	
Small Equip	\$10,000	
Misc Supplies	\$15,000	
Burn Prev Supplies	\$5,000	
Uniforms/Clothing	\$52,500	
EMS Supplies	\$32,500	
Total Cost	\$164,250	

• • • • • • • • • •

• •

• • • • • •

 $\bullet \bullet \bullet \bullet \bullet$

• • •

•

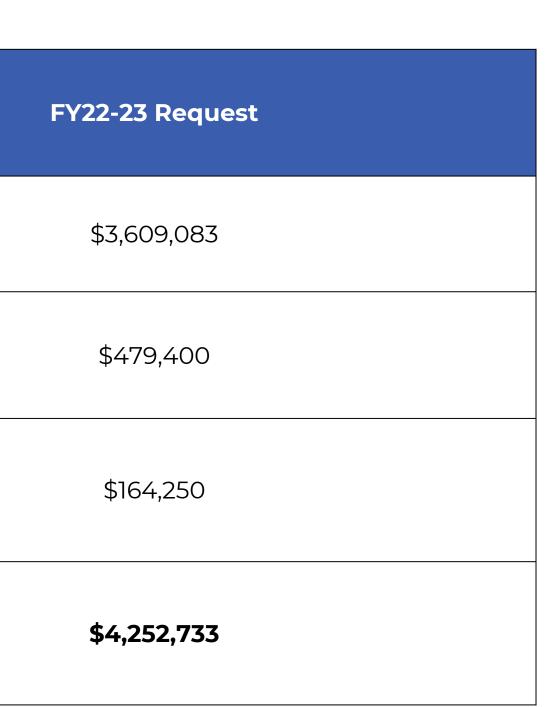
-
-
-



SUMMARY

	Category Names	
	Personnel Services	
	Purchased – Contracted	
	Supplies	
	Total Budget	
•		

• •





0000



UTILITIES

John Martin, QWLA Utilities Director





WATER & SEWER

Fairburn Situated to Succeed

- Implemented Fire Hydrant Replacement Program
- Launched Swift Comply Program (Backflow and FOG Software)
- Executed LIHWAP Agreement
- 2021 Consumer Confidence Report (Water Quality)
- Initiated Fayetteville Road Water Main Replacement Program
- Purchased CASE CX57 Mini Excavator
- Completed 2021 EPD Water Loss Audit
- Repaired Strickland Street Sanitary Sewer
- Implement Water Meter Changeout Program
- Initiate Lift Station Improvement Project
- Revise Construction Standard Details
- Sanitary Sewer Upgrade Project
- Root Control Program (Sewer)
- Water Meter Calibration (Commercial Meters)
- CCTV of Aging Sanitary Sewer Pipelines
- Continuous Lead and Copper Pipeline Identification



FY 2023 JOALS

PERSONNEL SERVICES

Positions	Current Count	FY22-23 Request	Total
Water Superintendent	1	Ο	1
Water Supervisor	1	Ο	1
Utilities Maintenance Worker III	2	Ο	2
Utilities Maintenance Worker II	1	Ο	1
Utilities Maintenance Worker I	3	0	3
Total Positions	8	0	8
Total Cost	\$581,280	\$0	\$581,280

 $\bullet \bullet \bullet \bullet \bullet$

- • • •
- \bullet \bullet \bullet \bullet





PURCHASED - CONTRACTED

Account Names	FY22-23 Request
Professional	\$30,212
Pre-Employee Screening	\$376
Technical Services	\$181,320
Uniforms	\$6,000
Disposal	\$5,000
Toilet Rebate Program	\$2,500
R & M Building	\$2,000
R & M Equipment	\$8,000
R & M Vehicle	\$5,000
R & M Water Distribution System	\$225,000
Liability Insurance	\$130,000
Telephone	\$6,000
Advertising	\$2,100
Printing/Binding	\$7,000
Postage	\$7,000
Travel	\$5,000
Dues & Subscriptions	\$1,100
Training	\$4,995
Other Contract Services	\$220,000
Fulton County Sewerage Treat	\$901,084
Total Cost	\$1,749,687

 $\bullet \bullet \bullet \bullet \bullet$

• •

 \bullet \bullet \bullet \bullet

• • •

• • • • • • •

SUPPLIES

Account Names	FY22-23 Request	
Office Supplies	\$1,000	
Electricity	\$2,000	
Gasoline	\$16,000	
Water Purchases - COA	\$2,224,147	
Small Equip	\$500	
Misc Supplies	\$35,000	
Repair Parts	\$2,000	
Infrastructure Supplies	\$15,000	
Total Cost	\$2,295,647	

• •

• •

.

 $\bullet \bullet \bullet \bullet \bullet$

• • •

• • •

• • •

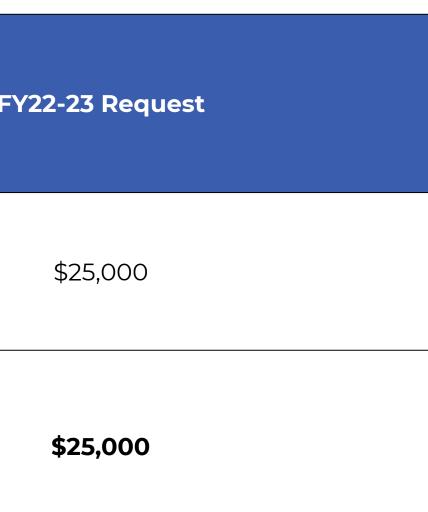
- • • •
- • • •
- • • •

CAPITAL OUTLAY

Account Names	
Meters	
Total Cost	









SUMMARY

Category Names	FY22-23 Request
Personnel Services	\$581,280
Purchased-Contracted	\$1,749,687
Supplies	\$2,295,647
Capital Outlay	\$25,000
Depreciation/Amortization	\$525,000
Other Costs	\$40,000
Debt Service	\$2,429,044
Other Financing Uses	\$963,315
Total Budget	\$8,608,973

- • • • • • • • • • • • • • • •
- • • •

 $\bullet \bullet \bullet \bullet \bullet$

•

• • •

• •

 $\bullet \bullet \bullet \bullet \bullet$

• • • • • • • • • • • • • • • \bullet \bullet \bullet \bullet 

STORMWATER

Fairburn Situated to Succeed

IGHI IG

- Storm Drain Lining Project
- Castle Way Storm Drain Replacement
- Dodd Street and Mullis Street Storm Drain Repair
- Strickland Street Storm Drain Repair
- Howell Avenue and Senoia Road Storm Drain Repair
- Council Approval to amend Chapter 65 of the Code of Ordinance for Post Construction Stormwater Management for New Development and Redevelopment
- Council Approval of Ordinance to amend Article XII of Chapter 65 to adopt certain provisions of the Model Litter Control Ordinance
- Storm Drain Lining Project (continued)
- Stormwater Level 1A Certification Training
- NPDES/MS4 Annual Report
- Storm Drain Repairs (Culverts and Inlets) throughout the City
- GI/LID Program
- 2022-2023 Impaired Water Sampling
- Improvement of Urban Stormwater (Adopt-a Drain Program)



PURCHASED - CONTRACTED

Account Names	FY22-23 Request
Professional	\$39,400
Printing/Binding	\$3,000
Postage	\$5,000
Training	\$1,200
Other Contract Services	\$88,000
Total Cost	\$136,600

 \bullet \bullet \bullet \bullet





CAPITAL OUTLAY

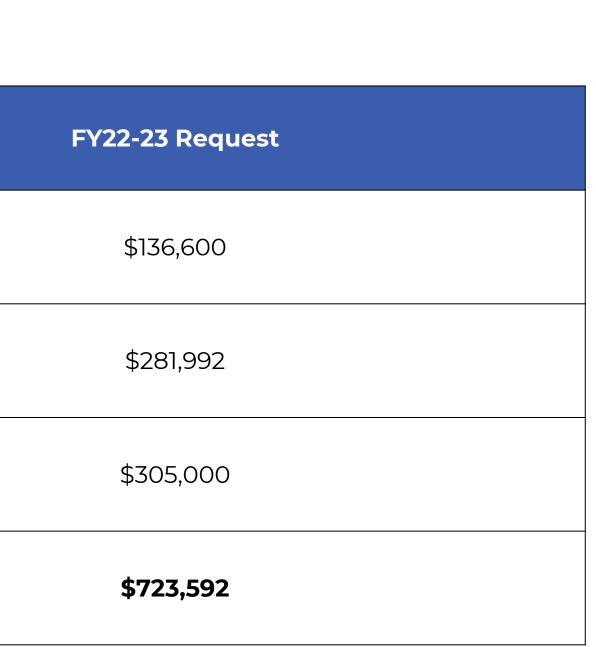
Account Names	FY22-23 Request
Pipe Lining	\$234,212
Infrastructure	\$47,780
Total Cost	\$281,992
 • • • • • • • 	




• • • • • • • • • • • • • •

SUMMARY

	Category Names	
	Purchased-Contracted	
	Capital Outlay	
	Depreciation/Amortization	
	Total Budget	
 • •<		







ELECTRIC



Fairburn Situated to Succeed

FY 2022 HIGHLIGHTS

- Executed Tree Trimming Agreement for FY23
- Replaced Old Transformers (Distribution)
- Completed Circuit Rebuild of Substation #2
- Replaced Damaged Poles
- Launched Overhead Power Line Training
- Installed Gateway Monument Lights
- Hired key personnel to fill vacancies
- MEAG Power (GPW Sale of Assets)
- Overhead to Underground Power Installation (Rivertown Road)
- Replace Old Transformers (Power Distribution)
- Upgrade Power Grid (Elder Street and Poplar Street)
- Electric Meter Changeout Program
- Pole and Transformer Tagging/ GIS Program (Inventory)
- Tree Trimming Agreement (Circuits: F0852 and F1222)
- 3-phase Transformer Upgrade (Valley Brook Drive)
- MEAG Power Implementation of New Circuit (Substation #1)

Fairburn Situated to Succeed FY 2023 GOALS

PERSONNEL SERVICES

Positions	Current Count	FY22-23 Request	Total
Electric Superintendent	1	Ο	1
Journeyman Electric Worker	2	Ο	2
Lead Lineman	1	Ο	1
Electric Lineman	2	0	2
Total Positions	6	Ο	6
Total Cost	\$715,634	\$0	\$715,634

• • • • •

 $\bullet \bullet \bullet \bullet \bullet$

•••

- • • •
- • • •
- • • •



PURCHASED - CONTRACTED

Account Names	FY22-23 Request	
Professional	\$59,217	
Pre-Employment Screen	\$600	
Technical Services	\$196,170	
Uniforms	\$15,000	
R & M Building	\$15,000	
R & M Equipment	\$10,000	
R & M Vehicle	\$24,617	
R & M ELECTRIC DISTRIBU SYS	\$143,000	
Equipment Rental	\$4,000	
Liability Insurance	\$140,000	
Telephone	\$8,000	
Printing & Binding	\$34,200	
Postage	\$33,000	
Travel Expense	\$5,000	
Dues & Subscriptions	\$1,903	
Training	\$5,000	
Other Contract Services	\$175,000	
Total Cost	\$869,707	

• • • • •

• • • • • •

SUPPLIES

Account Names	FY22-23 Request	
Office Supplies	\$500	
Gasoline	\$15,000	
Electric-Cost of Goods Sold	\$6,662,427	
Small Equip	\$7,200	
Misc Supplies	\$29,000	
Repair Parts	\$1,000	
Infrastructure Supplies	\$70,000	
Total Cost	\$6,785,127	

 $\bullet \bullet \bullet \bullet \bullet$

• •

• •

• •

• •

• •

• • •

• • •

• • •

• • •

• • •

 \bullet \bullet \bullet \bullet

•

CAPITAL OUTLAY

Account Names	
Infrastructure	
Meters	
Total Cost	



FY22-23 Request	
\$484,450	
\$10,000	
\$494,450	



SUMMARY

Category Names	FY22-23 Request	
Personnel Services	\$715,634	
Purchased-Contracted	\$869,707	
Supplies	\$6,785,127	
Capital Outlay	\$494,450	
Depreciation/Amortization	\$378,000	
Other Costs	\$30,000	
Other Financing Uses	\$366,805	
Total Budget	\$9,639,723	

- • • •
- • • •

 $\bullet \bullet \bullet \bullet \bullet$

•

• • •

• • •

- • • •
- • • •



UTILITY ADMINISTRATION

Fairburr Situated to Succeed

- Hired Utilities Operations Manager
- Reduced the number of monthly systematic estimate reads
- Cross-trained staff on critical tasks for overall performance improvements
- Identified and corrected major billing anomalies from billing system conversion

• Implement/ Employ a Utility Collections Specialist to ensure operational control of delinquencies and bad debt revenue

- Conduct Certified Staff Training (Professional knowledge and development)
- Improve the AMR (Automated Meter Reading) system to 100% efficiency
- Improve routing of Meter Reading Work Order System



PERSONNEL SERVICES

Positions	Current Count	FY22-23 Request	Total
Utility Director	1	Ο	1
Utilities Operation Manager	1	Ο]
Customer Service Representative	3	0	3
Meter Reader	4	Ο	4
Utility Billing Clerk	2	Ο	2
Utility Billing Specialist	0	7	1
Total Positions	11	7	12
Total Cost	\$775,350	\$62,682	\$838,032

- • • •
- • • •

PURCHASED - CONTRACTED

Account Names	FY22-23 Request
Pre-Employment Screen	\$140
Technical Services	\$23,800
Uniforms	\$5,000
Printing & Binding	\$1,000
Travel Expense	\$5,000
Training	\$6,000
Total Cost	\$40,940

.

 $\bullet \bullet \bullet \bullet \bullet$

• •

•

• • •

SUPPLIES

Account Names	FY22-23 Request
Office Supplies	\$6,500
Misc Supplies	\$5,000
Total Cost	\$11,500

- • • •
- • • •

 $\bullet \bullet \bullet \bullet \bullet$

• • •

•

• • •

• • •

• • • • •

Category Names	FY22-23 R
Personnel Services	\$838,C
Purchased-Contracted	\$40,94
Supplies	\$11,5C
Total Budget	\$890,4

• • • • •

- • • •
- • • •

- • • •
- • • •
- • • •





SANITATION



Category Names	FY22-23 Request
Purchased-Contracted	\$808,000
Other Costs	\$10,000
Other Financing Uses	\$80,000
Total Budget	\$898,000

 \bullet \bullet \bullet \bullet

 \bullet \bullet \bullet \bullet

• •

• • •

• • • • •

• •



0000



TECHNOLOGY

Jamila Criss, MPA Assistant City Administrator



Fairburr Situated to Succeed

- Implemented Netwrix Monitor Access to City Servers
- Updated Desk and Mobile Phone System
- Launched the installation of a keyless entry access system (FOB) at City facilities
- Launched upgrade of computer equipment
- Installed media equipment and made upgrades to technology capabilities in Council Chambers
- Replaced outdated computers at both Fire Stations
- Installed additional wireless access points throughout City facilities
- Complete the installation of a keyless entry access system (FOB) at City facilities
- Launch the ClearGov Platform
- Upgrade computer equipment for Telework Program
- Streamline technology software in the City's budget
- Upgrade Server System
- Archive social media content and update City website



PURCHASED - CONTRACTED		
Account Names	FY22-23 Request	
Professional	\$258,000	
Telephone	\$18,140	
Other Contract Services	\$107,500	
Total Cost	\$383,640	

- • • $\bullet \bullet \bullet \bullet \bullet$ • • • • • $\bullet \bullet \bullet \bullet \bullet$ $\bullet \bullet \bullet \bullet \bullet$ \bullet \bullet \bullet \bullet $\bullet \bullet \bullet \bullet \bullet$ $\bullet \bullet \bullet \bullet \bullet$
- • • •

 $\bullet \bullet \bullet \bullet \bullet$



SUPPLIES

Account Names	FY22
Computer Supplies	
Small Equipment	
Total Cost	S

.

• • •

•

•

.





Category Names	FY22-23 Request
Purchased-Contracted	\$383,640
Supplies	\$40,000
Total Budget	\$423,640



.

0000



FACILITY & BUILDING MANAGEMENT

Fairburn Situated to Succeed

IGHI IGH

- Renovated Fire Station 21
- Renovated Human Resources Office
- Installed HVAC System at Youth Center
- Upgraded HVAC System at Municipal Court
- Installed Key Fob Security System at City Hall, Municipal Court, and Police Department
- Created Custodian Position

- Facility Assessment of all City facilities
- Spatial assessment of GMC campus and other City facilities
- Roof replacements at Police Headquarters and Fire Stations 21 & 22
- Architectural Design of Fire Station 23
- Commence construction of Fire Station 23
- Commence construction of Temporary Fire Station
- RFP's for on-call preferred maintenance contractors
- RFP for on-call architectural design services



PERSONNEL SERVICES

Positions	Current Count	FY22-23 Request	Total
Property Manager	1	Ο	1
Permit Clerk	1	Ο	1
Building Maintenance Technician]	0	1
Custodian	1	1	2
Total Positions	4	1	5
Total Cost	\$362,686	\$54,754	\$417,440

• • • • •

 \bullet \bullet \bullet \bullet

• • • • •



PURCHASED - CONTRACTED

Account Names	FY22-23 Req
Professional	\$35,000
Pre-Employment Screens	\$140
Uniforms	\$1,300
R & M Building	\$300,000
CSX Lease	\$4,000
Rental of Equipment & Vehicles	\$15,000
Telephone	\$12,000
Printing & Binding	\$1,000
Postage	\$250
Travel Expense	\$2,000
Dues & Subscriptions	\$200
Training	\$2,500
Other Contract Services	\$50,600
Total Cost	\$423,990

• • • • •



SUPPLIES

Account Names	FY22-23 Request
Gasoline	\$9,000
Small Equip	\$5,000
Misc Supplies	\$10,000
R & M Vehicle	\$500
Total Cost	\$24,500

- • • •
- • • •

 $\bullet \bullet \bullet \bullet \bullet$

- • • •
- • • •
-
-
-
-
-

CAPITAL OUTLAY

Account Names	FY22-23 Request
Bldg Improve Annex	\$25,000
Bldg Improve 26 W Campbellton	\$20,000
Downtown Improvements	\$100,000
Total Cost	\$145,000

 $\bullet \bullet \bullet \bullet \bullet$



Category Names	FY22-23 Request
Personnel Services	\$417,440
Purchased – Contracted	\$423,990
Supplies	\$24,500
Capital Outlay	\$145,000
Total Budget	\$1,010,930

• • • • •

•

•••

• • • • • •

 $\bullet \quad \bullet \quad \bullet \quad \bullet \quad \bullet$

• •

• • •

- • • •



0000



PARKS & RECREATION

Chapin Payne, CPO Parks & Recreation Director



Situated to Succeed FY 2022 HIGHLIGHTS

Fairburn

- Re-opened the Duncan Park Pool & Splash Pad after a two-year closure
- Received the GRPA BOOST Afterschool Grant
- Hosted the 1st City-wide Job Fair for internal positions and external companies
- Provided 850 healthy meals to Fairburn senior residents during the global pandemic
- Donated 3000 masks to local Fairburn and South Fulton schools
- Launched "Sensational Seniors" A program designated to re-engage our senior residents in wellness, art and social activities.
- Re-launch of the Fairburn Fall Festival
- Re-launched the Fairburn Youth Baseball program
- Hosted the 1st Annual Youth Fishing Derby
- Launched City-wide Wellness Initiative
- 2022 12U Metro Atlanta Youth Football League Champion & Frankie Ski Youth Bowl Runner-Up
- 22 Youth Track & Field GRPA State Champions

- Develop Park Conceptual Plan
- Launch Bridge Afterschool Program provided by Parks & Recreation Department
- Conduct Fairburn Youth Center renovations
- Add non-traditional sports and activities to expand program offerings
- Expand on Fairburn Teen Retrieve program
- Re-launch Fairburn Farmers Market
- Launch Summer Park event series hosted at our Fairburn parks
- Introduce Pickle Ball
- Assist with implementation of Community Garden Strategy
- Expand outreach programs with local high schools



FY 2023

GOALS


PERSONNEL SERVICES

Positions	Current Count	FY22-23 Request	Total
Parks & Recreation Director	1	0	1
Administrative Assistant	1	0	1
Parks & Recreation Supervisor	1	0	1
Parks & Recreation Coordinator	1	0	1
Program Coordinator	1	0	1
Recreation Specialist	1	0	1
Groundskeeper	1	1	2
Total Positions	7	1	8
Total Cost	\$564,016	\$28,748	\$592,764
19 Temporary Employees (Pool Staff)	\$O	\$83,551	\$83,551
Grand Total Cost	\$564,016	\$112,299	\$676,315

 $\bullet \bullet \bullet \bullet \bullet$

- • • •
- \bullet \bullet \bullet \bullet





PURCHASED - CONTRACTED

Account Names	FY22-23 Request	
Professional	\$7,000	
Pre-employment Screening	\$1,500	
Lawn Care	\$6,600	
R & M Building	\$4,500	
Repair	\$10,000	
Equipment Rental	\$4,200	
Telephone	\$1,500	
Advertising	\$10,000	
Printing & Binding	\$1,500	
Postage	\$100	
Travel	\$7,000	
Dues & Subscriptions	\$2,000	
Training	\$7,200	
Contract service	\$170,000	
Fairburn Festival	\$70,000	
Recreation Programs	\$56,000	
Special Events & Programs	\$41,500	
Farmer's Market	\$7,000	
Total Cost	\$407,600	

 $\bullet \bullet \bullet \bullet \bullet$

• •

 \bullet \bullet \bullet \bullet

•

• • •

SUPPLIES

	Account Names	FY22-23 Request
	Office Supplies	\$500
	Gasoline	\$1,000
	Small Equipment	\$10,000
	Misc. Supplies	\$13,000
	Uniforms	\$1,900
	Total Cost	\$26,400
• • •		
• • • • • • • •		
• • • •		



CAPITAL OUTLAY

Account Names	
Other Equipment	
Total Cost	

• • • • • • •







Category Names	FY22-23 Request
Personnel Services	\$676,315
Purchased-Contracted	\$407,600
Supplies	\$26,400
Capital Outlay	\$8,000
Total Budget	\$1,118,315
	I
-	Personnel Services Purchased-Contracted Supplies Capital Outlay

